

Review on the Multiphase Flow on Mono-disperse Dusty Particle Mixture

Dr. M. K. Shukla, Dr. Mohammad Miyan*

Department of Mathematics, Shia P. G. College, Lucknow *Corresponding Author

Email: miyanmohd@redffmail.com

Abstract

The supersonic gas flows have form of qualitative variations from subsonic flows. One necessary distinction could also be results of the principle that a little disturbance throughout a gas is propagated at the speed of sound. In this paper, we tend to numerically investigate the interaction between gas-particles flows and shock waves that sort throughout the explosive decompression of at a lower place enlarged jets. Simulations are applied using a sound second-order correct numerical model for multiphase flows. The analysis has been developed for the case of monodisperse mixtures then extended to the case of bidisperse and polydisperse mixtures of gas and solid particles. We've an inclination to current investigation potential extensions of the given analysis therefore on admit the continual spectrum of solid particles that ejected throughout explosive volcanic eruptions. The last word aim is to correlate the ejected mixture composition to the worldwide dynamics of explosive volcanic eruptions.

Keywords: Dusty Particle, Mono disperse particle, Multiphase Flow.

1. Introduction

A gas flow specified the speeds v of the gas particles within the region into account are on top of the speed of sound. The variety of necessary sensible issues is related to the study of supersonic flow. Such issues arise within the planning of craft, rockets, and artillery projectiles with supersonic flight speeds. Sensible issues of supersonic flow conjointly seem in, as an example, the development of steam turbines, gas turbines, aggressive turbo compressors, and supersonic wind tunnels.

Supersonic gas flows have variety of qualitative variations from subsonic flows. One necessary distinction may be results of the principle that a little disturbance during a gas is propagated at the speed of sound. Once a little amendment in pressure is created by inserting, as an example, a body during a uniform supersonic flow, the influence of the disturbance cannot travel upstream. The influence is carried downstream at a speed v > a, and stays inside what's referred to as the downstream physicist cone; in Figure 2, the downstream physicist cone is indicated by COD.

Additionally, a little disturbance will have an influence at the given purpose O only the supply of the disturbance is found inside the cone AOB that is termed the upstream physicist cone and has its vertex at O. The two cones extend in opposite directions and have an equivalent vertex angle. Within the case of a heterogeneous steady flow, the regions during which a disturbance will have an impact are finite not by right circular cones however by conoids, or conic sinusoidal surfaces, with vertices at the given purpose (Kleigel, 1963), (Liu, 2007), (Sakamaki et al., 2014).

Particles lying within the sub-micron vary have widespread applications within the pharmaceutical, ceramic and different connected industries. They even have increasing application in processes like 'Gas dynamic cold spray process' (Moridi et al., 2013), for the assembly of skinny bronze films. Mechanical phenomenon separation is employed to separate solid particles or droplets from a gas stream by implementing an amendment within the speed and direction of the gas.

The particles, due to their inertia, notice themselves unable to follow this transformation in direction and thence separate of the gas flow. Cyclone separators are one in every of the foremost popular classes of mechanical phenomenon separators on account of their simplicity in style and construction and high assortment potency. International Journal of Pure and Applied Researches



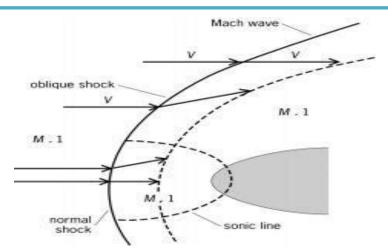


Figure 1. Typical normal shock, oblique shock, and Mach wave pattern in supersonic flow past a blunt body.

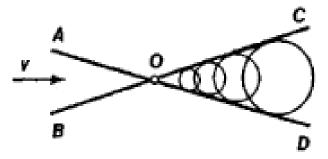


Figure 2. Mach cones (COD) downstream Mach cone, (AOB) upstream Mach cone.

In an exceedingly direction cyclone apparatus the gas-solid flow in injected into a cylindrical apparatus chamber in an exceedingly direction tangential to its circumference. This leads to a vortex flow concerning the axis. The particles, on account of their inertia, are hurled onto the walls of the chamber. On losing their momentum because of the impact with the walls, the particles fall to the lowest of the chamber where they're collected. In spite of the wide application of cyclone separation in dust removal processes, it's tough to get satisfactory assortment potency for sub-micron particles. The application of under-expanded jets is prevalent in particle instrument systems. Both systems use the properties of the jet to isolate and focus aerosol particles, molecules or significant isotopes on the center line of the nozzle. In these processes, the lighter coinage or the carrier gas expands because it exits the nozzle. The heavier species, representing the particles to be analyzed, but thanks to their comparatively higher worth of T_p , still travel in an exceedingly straight flight. The nozzle analysis is understood to possess influence on the degree of concentration of the significant molecules round the center line. The size of the molecules and therefore the ions separated within the particle analyzer systems is extraordinarily tiny as compared to the molecules. Here, the importance of the Stokes number (S_t) is vital. The worth of the S_t defines the results of fluid dynamics and the analysis of the devices on the separation of the particle and gas phases. Therefore, associate optimum worth of S_t shall be wont to match separation performance in different conditions (Jen et al., 2005), (Sakamaki et al., 2014).

Gas-particle two-phase flow is incredibly necessary to clarify phenomena within varied fluid machines. Variety of researches is performed on gas-particle two-phase flows. However, particle motion in an exceedingly supersonic flow has not been processed sufficiently. Therefore, so as to seek out the interactions between flow and particles, the authors target the characteristics of particle motion, particularly the rate and temperature. Within the pre-sent study, a traditional converging-



diverging supersonic nozzle is utilized as our target. For the gas section, the flow within the nozzle is computed with the finite distinction and RANS ways. For the particle section, the particle motion is simulated in an exceedingly Lagrangian manner. Additionally, taking under consideration the sunshine particle loading, a weak coupling technique is utilized. Through this investigation, we have a tendency to show that the particle speed will increase monotonically from the nozzle throat to the outlet. And it's shown that particles may be accelerated to higher velocities in noble gas than in element, and smaller particles tend to realize higher speed and lower static temperature (Wright et al., 2000), (Xu et al., 2005), (Anatoly et al., 2006).

The shock passes through a gas particle suspension known as particle cloud layer, then, diffracts over a wedge were numerically investigated during this paper. The wedge is exhibit on the lower duct wall. Two-fluid model was wont to describe the dilute, two-phase flow. Totally painter averaged Navier-Stokes equations were solved by upwind TVD theme for gas section. Eulerian equations were solved by NND theme for phase. The section interaction equations, involving drag force and warmth transfer between the gas and particles, were solved by second order Runge-Kutta method. Also, many parameters, i.e., drop diameter, particle cloud layer position, moving shock Mach number and wedge height, were tested to point out their effects to the two-phase flow field. The distributions of contours for force per unit area and density of phase were obtained at completely different time intervals. The results show the evolution of the shock and demonstrate the consequences of key parameter to the flow field of the two-phase flow. Such a two-phase flow field is far additional difficult than that of particle free gas flow (Esam et al., 2013).

Natural gas flow contains undesirable solid particles, liquid condensation, and/or oil droplets and needs reliable removing instrumentation to perform filtration. Recent fossil fuel process applications are demanded compactness and responsibility of method instrumentation. Since standard means those are subtle in style, poor in potency, and continue lacking sturdy, a supersonic nozzle has been introduced as an alternate means that to fulfill such demands. The 3D Convergent-Divergent Nozzle is simulated mistreatment business Code for pressure magnitude relation (NPR) varies from 1.2 to 2.6 completely different shapes of nozzle are numerically examined as an instance the position of shockwave intrinsically spot might be thought-about as a benchmark of particle separation. Rectangle, triangle, circular, elliptical, pentagon, and polygonal shape nozzles square measure simulated mistreatment Fluent Code with all have same cross-sectional space. The easy one-dimensional inviscid theory doesn't describe the particular options of fluid flow exactly because it ignores the impact of nozzle configuration on the flow properties. CFD Simulation results, however, show that nozzle pure mathematics influences the flow structures together with location of blast wave. The CFD analysis predicts shock look once $p_{01}/p_a > 1.2$ for nearly all pure mathematics and locates at the lower space magnitude relation (A_e / A_t) . Simulation results showed that blast wave in Elliptical nozzle has the farthest distance from the throat among the others at comparatively tiny NPR. As NPR will increase, polygonal shape would be the farthest. The numerical result's compared with accessible experimental information and has shown sensible agreement in terms of shock location and flow structure (Sommerfeld, 1994), (Carcano et al., 2012, 13), (Carcano, 2013).

We numerically investigate the interaction between gas-particles flows and shock waves that type throughout the explosive decompression of beneath enlarged jets. Simulations are dole out employing a valid second-order correct numerical model for polyphase flows. We have a tendency to quantify on paper the expected non-equilibrium effects between the gas and therefore the solid innovate terms of the magnitude relation between the particle time constant and therefore the characteristic continuance of the jet. We have a tendency to show however polyphase effects have an effect on the common jet dynamics. We feature on the analysis for monodisperse mixtures.



We investigate the matter of beneath enlarged jet decompression once the injected fluid could be a mixture of a vaporific part and totally different categories of solid particles. The under expanded poly phase jet drawback is representative of phenomena that may be ascertained within the initial stages of explosive volcanic eruptions. Whereas the case of consistent jets has been studied deeply within the literature, each by experimentation, on paper and numerically, the case of polyphase gas–particle jets still presents some open problems.

2. Research Methodology

The simulation of the under-expanded free jet flow within the centrifuge chamber is performed victimization compressible flow problem solver alphabetic character Central Foam that may be a part of Open FOAM ©. High speed compressible flow is characterized by the presence of discontinuities like shocks and phone discontinuities, the treatment of that is troublesome to handle. Schemes like the piecewise parabolic technique (PPM), basically non-oscillatory (ENO) schemes, weighted ENO (WENO) schemes are well-liked within the numerical calculation of compressible flows. These schemes primarily square measure approximate Riemann solvers that involve characteristic decomposition and Jacobian analysis, that build them troublesome to implement and square measure computationally expensive. Rho Central Foam uses an alternate Riemann-free approach that's freelance of characteristic decomposition and Jacobian analysis. This approach, named the central scheme represented by Nessyahu and Tadmor, has been derived from the Lax-Friedrichs theme. The ensuing numerical technique has been well-tried to get correct and cheap solutions for compressible flow issues. During this work we have a tendency to adopt the PDAC model equations planned in to explain the injection and dissemination of a high rate gas-particle mixture in a very pressure unit. The mixture consists of various aeriform parts and N categories of solid particles that square measure represented as interpenetrating continua, following the Eulerian-Eulerian approach. The gas section is compressible and obeys the perfect gas law, whereas every category of solid particles is assumed to incorporates spherical particles of equal radius and density, with mounted heat energy and thermal physical phenomenon (Morsi et al., 1972), (Murphy et al., 1984), (Menon, 2009), (Samel, 2011).

3. Basic Equations

By taking the subscript s = 1, 2..., m the classes of solid particles and with g the gas phase. The PDAC model consists of 5(m + 1) coupled partial differential equations for the independent variables gas pressure P_g , gas density d_g , volume fractions V_s , velocities U_s , enthalpies h_s (or temperatures T_s), with s = g, 1, 2, ..., m. The system of equations that represents the mass conservation, the momentum balance and the energy balance in terms of the enthalpies for the gas phase g and the s-th solid phase has the following form:

$$D_t(V_i d_i) + \nabla (V_i d_i U_i) = 0 \forall i = g, s$$
(1)

$$D_t (V_g \, d_g \, U_g) + \nabla . (V_g \, d_g U_g U_g) = -V_g \, \nabla P_g + V_g \, d_g \, g + \sum_{s=1}^m D_{s,g} \, (V_s - V_g)$$
(2)

$$D_t(V_s \, d_s \, U_s) + \nabla \cdot \left(V_g \, d_s U_s U_s\right) = -V_s \, \nabla P_g + V_s \, d_s \, g + \sum_{q=1}^m D_{q,s} \, \left(V_q - V_s\right) + D_{g,s} \left(V_g - V_s\right)(3)$$

$$D_t(V_s d_s h_s) + \nabla (V_s d_s h_s U_s) = H_s(T_g - T_s)$$
(4)

Here, $D_{p,s}$ represents the drag coefficient describing the interaction between the phase *P* and the phase *s*, *g* denotes the gravitational acceleration vector and H_s is the volumetric heat transfer rate between the gas and the *s*-th solid phase. The viscous dissipation effects can be neglected due to their second-order effect in comparison with advection, conduction and gas-particle heat and momentum exchange in the regimes of interest. By definition of the volumetric and mass fractions, one also has the relations (Carcano, 2013)

UGC JOURNAL NO. 45204; https://www.ugc.ac.in/journallist/ugc_admin_journal_report.aspx?eid=NDUyMDQ= IMPACT FACTOR: 4.032
Page | 4

International Journal of Pure and Applied Researches http://ijopaar.com: 2017 Vol. 3(1): pp. 01-07. ISSN: 2455-4748

$$V_{s} + \sum_{s=1}^{m} V_{s} = 1; \ 0 \le V_{g} \le 1, 0 \le V_{s} \le 1$$
(5)

The gas phase is compressible and we suppose that thermodynamic quantities are related by the ideal gas law $P_g = R d_g T_g$, where R is the gas constant of the gaseous phase. Particulate solid phases are considered incompressible. Consequently, their microscopic density is assumed to be constant and denoted by d_s , s = 1, 2..., m. The temperature of each phase is derived from its enthalpy as:

$$T_s = h_s / c_{p;s}; s = g, l, 2, ..., m$$
 (6)

Where the constant pressure specific heats of the particles $c_{p;s}$ are assumed to be constant and to correspond to average values, due to their minor sensitivity on temperature. Specific heats, interphase drag coefficients and heat transfer rates are derived from semi-empirical correlations for dilute and dense regimes (Carcano, 2013).

4. Monodisperse Mixture

We start considering a mixture of gas and only one class of solid particles with a given mixture density $d_{mix} = V_g d_g + V_s d_s$ and studying the ratio $r = \tau_s = \tau M a$ between the particle relaxation time and the jet time scale we identify a threshold particle diameter such that $r \approx 1$. Then we investigate numerically how the jet dynamics change as the ratio r vary as a function of the particle diameter, covering the spectrum from few micrometers to one millimeter. Numerical tests are carried out both on the laboratory scale, obtaining a good quantitative and qualitative agreement with experimental results presented in the literature, and on larger scales, such as the typical scale of an explosive volcanic eruption. We observe that when $r \leq 1$, solid particle dynamics is strongly coupled with the gas dynamics, i.e. they have the same velocities and temperature, whereas as r becomes of the order of I, the solid phase and the gas phase show different dynamics, i.e. different velocity and temperature profiles along the jet axis. Moreover, the increase in the particle diameter can be related to the change in the decompression structure inside the under expanded jet in terms of normal shock location and intensity (Ergun, S., 1952), (Wen, C., 1966), (Gunn, D. J., 1978), (Carcano et al., 2012), (Carcano, 2013).

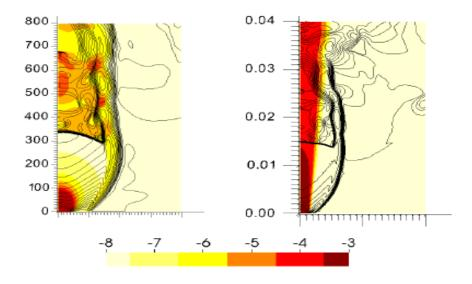


Figure 3. Left; $r \le 1$ Right; $r \ge 1$; examples of different regimes inside multiphase under expanded jets by Carcano et al., 2012, 2013(Representation of logarithm to the base 10 of particle volume fraction and contour of gas vertical velocity).

UGC JOURNAL NO. 45204; https://www.ugc.ac.in/journallist/ugc_admin_journal_report.aspx?eid=NDUyMDQ= IMPACT FACTOR: 4.032
Page | 5



5. Conclusion

In the given work we've got investigated the decompression structure within a gas-particle under expanded jet and that we have analyzed the non-equilibrium effects between the gas section and also the solid particulate section. The target has been to spot totally different regimes and to quantify non-equilibrium effects as perform of various characteristic time scales of the supersonic jet and also the solid particles. A magnitude relation r between the particle time constant and also the characteristic jet duration has been introduced. This magnitude relation permits to spot a pseudogas regime, within which non-equilibrium effects between the gas and also the solid section are negligible. Morover, the worth of the parameter r is expounded to the amendment within the decompression structure of the under expanded jet, above all to the placement and also the intensity of the standing traditional shock. The analysis has been developed for the case of monodisperse mixtures then extended to the case of bidisperse and polydisperse mixtures of gas and solid particles. We have a tendency to current investigation potential extensions of the given analysis so as to think about the continual spectrum of solid particles that are ejected throughout explosive volcanic eruptions. The ultimate aim is to correlate the ejected mixture composition to the worldwide dynamics of explosive volcanic eruptions.

References

- 1. Anatoly, A., Veryovkin and Yury, Tsirkunov, M., 2006, NUMERICAL INVESTIGATION OF TWO-PHASE GAS–PARTICLE FLOW IN A HYPERSONIC SHOCK TUNNEL, European Conference on Computational Fluid Dynamics, ECCOMAS CFD.
- Carcano, S., Bonaventura, L., Neri, A., Esposti Ongaro, T., 2012, A second order accurate numerical model for multiphase underexpanded volcanic jets. MOX Report 50/2012, MOX - Politecnico di Milano.
- 3. Carcano, S., 2013, Numerical investigation of interaction between shock waves and dusty flows. 2nd ECCOMAS Young Investigators Conference (YIC 2013), Bordeaux, France.
- 4. Carcano, S., Bonaventura, L., Esposti Ongaro, T., Neri, A., 2013, A semi-implicit, second order accurate numerical model for multiphase underexpanded volcanic jets, Geoscientific Model Development Discussion, 6: 399-452.
- 5. Ergun, S., 1952, Fluid flow through packed columns, Chemical Engineering and Processing 48:89-94.
- 6. Jen, T. C., Li, L., Cui, W., Chen, Q. and Zhang, X., 2005, Numerical Investigations on Cold Gas Dynamic Spray Process with Nano- and Microsize Particles, Int. J. Heat Mass Tran., 12, 48, pp. 4384-4396.
- 7. Gunn, D. J., 1978, Transfer of heat or mass to particles in fixed and fluidised beds. International Journal of Heat and Mass Transfer 21:467-476.
- 8. Kleigel, J. R., 1963, Gas Particle Nozzle Flows, Symposium on Combustion, 9, 1, pp. 811-826.
- 9. Liu, Y., 2007, The Use of Miniature Supersonic Nozzles for Microparticle Acceleration: A Numerical Study", IEEE Transactions on Biomedical Engineering, 54, 10, pp. 1814-1821.
- Menon, N. and Skews, B. W. Effect of nozzle inlet geometry on underexpanded supersonic jet characteristics. In Shock Waves, Klaus Hannemann and Friedrich Seiler, Eds. Springer Berlin Heidelberg, 2009, pp. 955-960.
- 11. Morsi, S. A. and Alexander, A. J., 1972, An investigation of particle trajectories in twophase flow systems. Journal of Fluid Mechanics 55, 02, pp. 193-208.
- 12. Murphy, H. R. and Miller, D. R., 1984, Effects of nozzle geometry on kinetics in free-jet expansions. The Journal of Physical Chemistry 88, 20, pp. 4474-4478.

- 13. Moridi, A., Hassani-Gangaraj, S. M., Guagliano, M. and Dao, M., 2014, Cold spray coating: review of material systems and future perspectives Institute of Materials, Minerals and Mining Published by Maney on behalf of the Institute Received 31 July 2013; accepted 5 March 2014 DOI 10.1179/1743294414Y.0000000270
- 14. Numerical Investigation of Nozzle Shape Effect on Shock Wave in Natural Gas Processing Esam Jassim, I. and Mohamed M. Awad, 2013, World Academy of Science, Engineering and Technology International Journal of Chemical, Molecular, Nuclear, Materials and Metallurgical Engineering Vol:7, No:6.
- 15. Samel, Mihir A., 2011, Numerical Investigation of Gas-Particle Supersonic Flow, Masters Theses 1911 - February 2014. 716. http://scholarworks.umass.edu/theses/716
- Sakamaki, R., Suzuki, M., Yamamoto, M., 2014, NUMERICAL INVESTIGATION OF PARTICLE MOTION IN SUPERSONIC FLOWS, Blucher Mechanical Engineering Proceedings, vol. 1, num. 1, DOI: 10.5151/meceng-wccm2012-19048.
- 17. Sommerfeld, M., 1994, The structure of particle-laden, underexpanded free jets. Shock Waves 3: 299-311.
- 18. Wen, C., Yu, Y., 1966, Mechanics of fluidization, Chemical Engineering Progress Symposium Series 62:100-111.
- Wright, M. J., Sinha, K., Olejniczak, J., Candler, G. V., Magruder, T. D. and Smits, A. J., 2000, Numerical and Experimental Investigation of Double-Cone Shock Interactions, AIAA Journal, Vol. 38, No. 12, pp. 2268-2276. https://doi.org/10.2514/2.918
- 20. Xu, S. L., Han, S., Yue, P. T., Yang, J. M. and Archer, R. D., 2005, Numerical investigation on shock passing through a gas particle suspension and diffracting over a wedge in a duct. In: Jiang Z. (eds) Shock Waves. Springer, Berlin, Heidelberg. DOI: 10.1007/978-3-540-27009-6_82